# **Dale® Nasal Dressing Holder**

### **Application Instructions**

- Center plastic section of the holder over the nasal dressing and under the nose. Secure by placing ear loops around patient's ears.
- 2. To adjust size (ear to nose)
  - **a.** Lift end of strap and reposition ear loop assembly to the desired length. Repeat for other side.
  - **b.**Fold end of the strap over the ear loop assembly. Excess strap material can be removed with scissors.

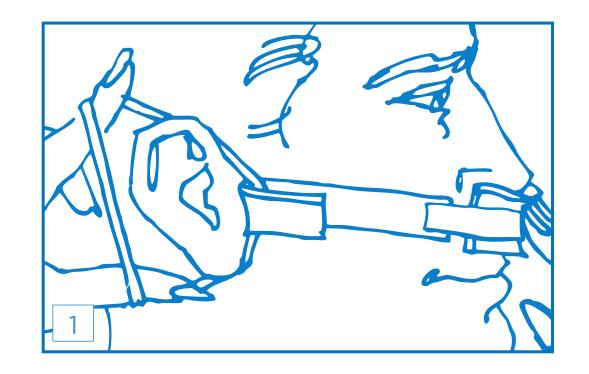
#### **To Change Dressing**

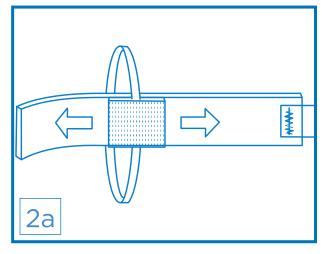
To change nasal dressing, remove one ear loop, change dressing, and replace ear loop around patient's ear.

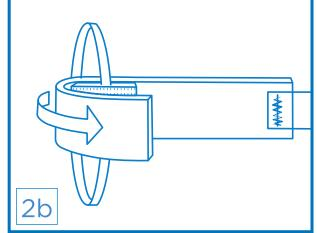
#### **Product Features**

- Eliminates irritation and excoriation of facial skin
- Simplifies dressing changes
- Saves nursing time
- Improves patient comfort
- One size fits most patients
- Not made with natural rubber latex.

ORDERING INFORMATION		
Product Number	Size	Quantity
600	One size fits most	10/Box









## Dale<sub>®</sub> www.dalemed.com

Dale® is a registered trademark of Dale Medical Products, Inc. in the USA & EU. ©2018 Dale Medical Products, Inc.

AD-072 REV A